

OPTIMIZE **OUTCOMES**

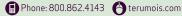
IN MORE **PROCEDURES**

Achieve small vessel embolization with the soft, flexible design of AZUR° CX.





FIND OUT MORE





Welcome to WCIO 2017!

- → NEW SESSIONS
- → MORE TUMOR BOARDS
- → EXPANDED PROGRAMS











9.0 SA-CME credits and 28.75 AMA PRA Category 1 Credits™

Brought to you by





WiFi provided by Medtronic

Network: WCIO by Medtronic

Password: osteocool

EXPAND YOUR OPTIONS

IN SMALL VESSEL ACCESS & DELIVERY

NEW! 2.0 Fr PROGREAT ALPHA™ is the smallest microcatheter specifically for peripheral vasculature visit us at Booth 300 to learn more.

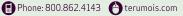
Progreat Alpha

Peripheral Microcatheter



FIND OUT MORE







General Information

Registration | Atrium Lobby

Wednesday, 7 June | 11:00 a.m. – 7:00 p.m. Thursday, 8 June | 7:00 a.m. – 7:00 p.m. Friday, 9 June | 7:00 a.m. – 7:00 p.m. Saturday, 10 June | 7:00 a.m. – 6:00 p.m. Sunday, 11 June | 7:00 a.m. – 12:30 p.m.

Poster and Exhibit Hall | Commonwealth Complex

Thursday, 8 June

```
8:00 a.m. – 8:30 a.m. | Breakfast

10:30 a.m. – 11:00 a.m. | Break

12:00 p.m. – 1:25 p.m. | Lunch

1:25 p.m. – 2:00 p.m. | Break

3:30 p.m. – 4:00 p.m. | Break

6:30 p.m. – 8:00 p.m. | IO Around the World Reception
```

Friday, 9 June

```
9:00 a.m. – 9:15 a.m. | Breakfast
10:15 a.m. – 10:45 a.m. | Break
12:00 p.m. – 1:25 p.m. | Lunch
1:25 p.m. – 1:45 p.m. | Break
2:45 p.m. – 3:00 p.m. | Break
4:00 p.m. – 4:30 p.m. | Break
```

Saturday, 10 June

```
9:00 a.m. – 9:15 a.m. | Breakfast

10:15 a.m. – 10:45 a.m. | Break

11:45 a.m. – 12:00 p.m. | Break

12:00 p.m. – 1:25 p.m. | Lunch

1:25 p.m. – 1:45 p.m. | Break

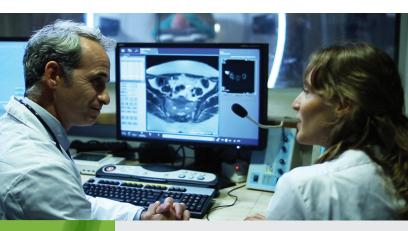
2:45 p.m. – 3:00 p.m. | Break

4:30 p.m. – 5:00 p.m. | Break
```

Speaker Ready Room | Cambridge Complex

```
Wednesday, 7 June | 11:00 a.m. – 6:00 p.m.
Thursday, 8 June | 7:00 a.m. – 6:00 p.m.
Friday, 9 June | 7:00 a.m. – 6:00 p.m.
Saturday, 10 June | 7:00 a.m. – 6:00 p.m.
Sunday, 11 June | 7:00 a.m. – 11:00 a.m.
```

Exablate



#206

Non-invasive MRI guided focused ultrasound for pain palliation of bone metastases

- Targeted thermal ablation with no probes
- Rapid pain relief in a single session
- Suitable for osteolytic, osteoblastic & mixed metastases
- May be performed with chemotherapy
- Safe & effective with minimal side effects

www.insightec.com

INSIGHTEC

Go Mobile with WCIO 2017!

Download the WCIO 2017 app in the Apple App or Google Play stores to find detailed program information, including faculty, and navigate the conference like a pro!

- Build a personalized schedule and bookmark exhibitors
- Participate in audience response and provide real-time feedback on sessions
- · Provide faculty ratings for each session
- Answer questions to earn SA-CME credit
- Access up-to-the-minute session and faculty information
- Stay in-the-know and join in on social media using #WClO17





For all other device types (including BlackBerry, Windows, and other web browser-enabled devices): Go to app.core-apps.com/wcio2017 on your mobile browser to find the proper download version for your device.

Early Career Program

WEDNESDAY, 7 JUNE

1:00 p.m. – 1:20 p.m. Introduction **Amphitheater**

The Language of a Tumor Board 1:20 p.m. – 2:40 p.m.

Amphitheater

Tumor Board: Hats On. Hats Off 2:50 p.m. - 3:45 p.m.

Amphitheater

Practice Building 3:45 p.m. – 4:45 p.m.

Amphitheater

Business of IO 4:45 p.m. – 5:45 p.m. **Amphitheater**

5:45 p.m. – 6:45 p.m. Early Career Reception

BackBay Complex

6:45 p.m. - 9:15 p.m. Dinner Symposium: Views of the IO Landscape

From a Panel of Three Experts Invitation Only

Harborview 1

Presented by BTG

THURSDAY, 8 JUNE

7:00 a.m. - 8:25 a.m. Hands-On Workshop Featuring Demonstrations of

Devices and Expert Discussions on Techniques in Radioembolization, Embolization, and Cryoablation

Invitation Only Exhibit Hall

Presented by BTG

3:30 p.m. - 5:00 p.m. Early Career Exhibit Hall Walk Through

Exhibit Hall

FRIDAY, 9 JUNE

7:00 a.m. - 7:45 a.m. How I Do It: Experts' Approach to Conventional TACE

Commonwealth Complex

Generously supported by an unrestricted

educational grant from Guerbet

Early Career Program Part II: Research and 6:00 p.m. – 7:30 p.m.

Innovation in IO **Amphitheater**

A Transjugular Liver Access In-Training 7:30 p.m. – 9:30 p.m.

Dinner Symposium

WCIO Scholarship Recipients Only

Harboniew 1 Presented by Cook

Hands-on workshops are also part of the Early Career Program. See details on pages 10-15.

Leading Publications in IO: 2016 - 2017

TOP ABSTRACT

Site Selective Delivery of Novel Trimodal Optical/MR/X-Ray Contrast Bearing Photothermal Nanoconstructs Increases Uptake in Colorectal Liver Metastasis Tumors Presented by Amit Joshi, PhD

MOST INFLUENTIAL PUBLICATIONS

Y90 Radioembolization Significantly Prolongs Time to Progression Compared With Chemoembolization in Patients With Hepatocellular Carcinoma

Presented by Riad Salem, MD

Tremelimumab in Combination with Ablation in Patients with Advanced HCC

Presented by Tim Greten, MD

Ablation of Locally Advanced Pancreatic Cancer with Percutaneous Irreversible Electroporation: Results of the Phase I/II PANFIRE Study

Presented by Martijn R. Meijerink, MD, PhD

Learn more during the Most Influential Publications of 2016 – 2017 session on Thursday at 9:30 a.m. in Commonwealth Complex.

Schedule of Events

Session information and faculty are listed in the WCIO 2017 app.

THURSDAY, 8 JUNE		
8:00 a.m. – 8:30 a.m.	Breakfast Exhibit Hall	
8:30 a.m. – 9:00 a.m.	Welcome Commonwealth Complex	
9:00 a.m. – 9:25 a.m.	Reflecting Back and Looking Forward Commonwealth Complex	
9:30 a.m. – 10:30 a.m.	Most Influential Publications of 2016 – 2017 Commonwealth Complex	
10:30 a.m. – 11:00 a.m.	Break and Exhibits Exhibit Hall	
11:00 a.m. – 12:00 p.m.	HCC* Commonweath Complex	
12:00 p.m. – 12:40 p.m.	Lunch Symposium: First New Treatment for HCC in a Decade: STIVARGA® (regorafenib) for the Treatment of Patients with HCC Previously Treated with NEXAVAR® (sorafenib) Presented by Bayer Commonwealth Complex	
12:45 p.m. – 1:25 p.m.	Lunch Symposium: Clinical Treatment of Bone Tumors with the OsteoCool™ RF Ablation System Liver Ablation Procedural Advancements with Thermosphere™ Technology Presented by Medtronic Commonwealth Complex	

Download the WCIO 2017 app for more information! Instructions on page 7.

THURSDAY, 8	JUNE (continued)
1:25 p.m. – 2:00 p.m.	Break and Exhibits Exhibit Hall
2:00 p.m. – 3:30 p.m.	Pulmonary Metastases and Tumor Board Commonwealth Complex
2:00 p.m. – 3:30 p.m.	Prostate Amphitheater
3:30 p.m. – 4:00 p.m.	Break and Exhibits Exhibit Hall
4:00 p.m. – 5:00 p.m.	Renal Tumors and Tumor Board Commonwealth Complex
4:00 p.m. – 5:00 p.m.	Molecular Biology in IO Amphitheater
5:00 p.m. – 5:15 p.m.	Break
5:15 p.m. – 6:30 p.m.	Debates: IO versus the Pillars of Cancer Care Commonwealth Complex
6:30 p.m. – 8:00 p.m.	IO Around the World Reception Exhibit Hall
FRIDAY, 9 JUN	IE .
7:00 a.m. – 7:45 a.m.	How I Do It: Experts' Approach to Conventional TACE* Commonwealth Complex
7:30 a.m. – 8:00 a.m.	Breakfast Commonwealth Complex
7:40 a.m. – 9:00 a.m.	Abstract Presentations: Basic Science Amphitheater
9:00 a.m. – 9:15 a.m.	Breakfast and Exhibits Exhibit Hall



^{*} All HCC sessions are generously supported by an unrestricted educational grant from Guerbet.

Schedule of Events (continued)

FRIDAY, 9 JUNE (continued)		
9:15 a.m. – 10:15 a.m.	Primary Lung Cancer and Tumor Board Commonwealth Complex	
9:15 a.m. – 10:45 a.m.	Hands-On Workshop: MSK and Spine Interventions Exhibit Hall	
10:15 a.m. – 10:45 a.m.	Break and Exhibits Exhibit Hall	
10:45 a.m. – 11:45 a.m.	Hot Topics in Y90 Supported by an educational grant from Sirtex Commonwealth Complex	
10:45 a.m. – 11:45 a.m.	MSK and Tumor Board Amphitheater	
11:45 a.m. – 12:00 p.m.	Break	
12:00 p.m. – 12:40 p.m.	Lunch Symposium: Get More from Your Embolic. Radiopaque LC Bead LUMI TM : See the Difference. Presented by BTG Commonwealth Complex	
12:45 p.m. – 1:25 p.m.	Lunch Symposium: Improving Complex Interventional Oncology Outcomes with the Latest Guidance Technologies Commonwealth Complex	
1:25 p.m. – 1:45 p.m.	Break and Exhibits Exhibit Hall	
1:30 p.m. – 3:00 p.m.	Hands-On Workshop: Guidance and Targeting Exhibit Hall	
1:45 p.m. – 2:45 p.m.	Biomarkers in IO Commonwealth Complex	

Download the WCIO 2017 app for more information! Instructions on page 7.

FRIDAY, 9 JUN	IE (continued)
2:45 p.m. – 3:00 p.m.	Break and Exhibits Exhibit Hall
3:00 p.m. – 4:00 p.m.	iMR Commonwealth Complex
3:00 p.m. – 4:30 p.m.	Abstract Presentations: Genitourinary and Pulmonary Amphitheater
4:00 p.m. – 4:30 p.m.	Break and Exhibits Exhibit Hall
4:30 p.m. – 6:00 p.m.	HCC Tumor Board* Commonwealth Complex
6:00 p.m. – 7:00 p.m.	Corporate Advisory Council Invitation Only Harborview 2 and 3
7:00 p.m. – 8:00 p.m.	SIO Founding Member Reception Invitation Only Cityview
SATURDAY, 10	JUNE
7:30 a.m. – 9:00 a.m.	Abstract Presentations: HCC* Amphitheater
9:00 a.m. – 9:15 a.m.	Breakfast and Exhibits Exhibit Hall
9:15 a.m. – 10:15 a.m.	Pancreas Commonwealth Complex
9:15 a.m. – 10:45 a.m.	Hands-On Workshop: Ablative Therapies Exhibit Hall



^{*} All HCC sessions are generously supported by an unrestricted educational grant from Guerbet.

Schedule of Events (continued)

SATURDAY, 10	JUNE (continued)
10:15 a.m. – 10:45 a.m.	Break and Exhibits Exhibit Hall
10:45 a.m. – 11:45 a.m.	Metastatic Colorectal Cancer Supported by an educational grant from Boston Scientific Commonwealth Complex
11:45 a.m. – 12:00 p.m.	Break
12:00 p.m. – 12:40 p.m.	Lunch Symposium: Cryoablation Benefits, Outcomes, Patient Selection: Lung, Kidney, and Liver Ablation Presented by BTG Commonwealth Complex
12:45 p.m. – 1:25 p.m.	Conventional TACE: Its Key Role in Interventional Oncology* Commonwealth Complex
1:25 p.m. – 1:45 p.m.	Break and Exhibits Exhibit Hall
1:30 p.m. – 3:00 p.m.	Hands-On Workshop: Hepatic Intra-Arterial Therapies Exhibit Hall
1:45 p.m. – 2:45 p.m.	Advances in IO: Planning, Monitoring, and Assessment Commonwealth Complex
2:45 p.m. – 3:00 p.m.	Break and Exhibits Exhibit Hall
3:00 p.m. – 4:30 p.m.	How I Do It Video Session Commonwealth Complex
3:00 p.m. – 4:30 p.m.	Abstract Presentations: HCC and Metastases* Amphitheater

Download the WCIO 2017 app for more information! Instructions on page 7.

SATURDAY, 10	JUNE (continued)	
4:30 p.m. – 5:00 p.m.	Break and Exhibits Exhibit Hall	
5:00 p.m. – 6:00 p.m.	Metastatic Colorectal Cancer Tumor Board Commonwealth Complex	
6:00 p.m. – 7:30 p.m.	Poster Award Reception: Author Meet and Greet Waterfront Ballroom	
SUNDAY, 11 JUNE		
7:30 a.m. – 9:00 a.m.	Abstract Presentations: Imaging,	
	Guidance, and Technology Amphitheater	
9:00 a.m. – 9:15 a.m.		
9:00 a.m. – 9:15 a.m. 9:15 a.m. – 10:45 a.m.	Amphitheater	
	Amphitheater Break How Did This Happen?!	



^{*} All HCC sessions are generously supported by an unrestricted educational grant from Guerbet.

Claim Your CME Credit

To claim CME credit, please complete the online Attestation Form found on the SIO website: www.io-central.org. A limited number of paper copies will be available at registration and must be completed before you depart Boston. You can turn this in at any point throughout the meeting.

To claim SA-CME credit, please attend SA-CME-approved sessions and complete all of the multiple choice questions within the app. Questions will remain active for one (1) business day following the session. The SA-CME-approved sessions are listed below:

THURSDAY, 8 JUNE		
Time	Session	Credits*
11:00 a.m. – 12:00 p.m.	HCC	1.0
2:00 p.m. – 3:30 p.m.	Prostate	1.5
4:00 p.m. – 5:00 p.m.	Renal Tumors and Tumor Board	1.0
FRIDAY, 9 JUNE		
10:45 a.m. – 11:45 a.m.	Hot Topics in Y90	1.0
10:45 a.m. – 11:45 a.m.	MSK and Tumor Board	1.0
1:45 p.m. – 2:45 p.m.	Biomarkers in IO	1.0
4:30 p.m. – 6:00 p.m.	HCC Tumor Board	1.0

Please note, you cannot obtain SA-CME credit for both Hot Topics in Y90 and MSK and Tumor Board.

SATURDAY, 10 JUNE		
9:15 a.m. – 10:15 a.m.	Pancreas	1.0
10:45 a.m. – 11:45 a.m.	Metastatic Colorectal Cancer	1.0
1:45 p.m. – 2:45 p.m.	Advances in IO: Planning, Monitoring, and Assessment	1.0

^{*} Number of SA-CME Credits Available

Accreditation Statement

This activity has been planned and implemented in accordance with the Essentials and Standards of the Accreditation Council for Continuing Medical Education (ACCME) through joint sponsorship of the Society of Interventional Radiology (SIR) and the Society of Interventional Oncology (SIO).

SIR is accredited by the ACCME to provide continuing medical education for physicians. SIR designates this live activity for a maximum of 28.75 AMA PRA Category 1 CreditsTM. Physicians should only claim credit commensurate with the extent of their participation in the activity.

Disclosure Policy

In accordance with the ACCME's Standards for Commercial Support of Continuing Medical Education, all faculty and planning partners must disclose any financial relationship(s) or other relationship(s) held within the past 12 months. We have implemented a mechanism to identify and resolve all conflicts of interest prior to delivering the educational activity to learners.

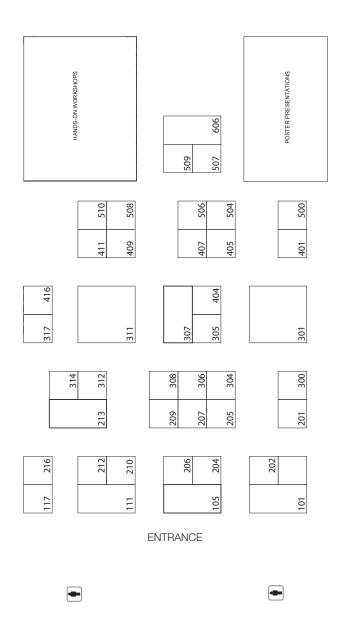


Exhibit Hall: The Epicenter of Innovation

Visit our exhibitors in the Commonwealth Complex to see what's on the cutting edge of technology.

Exhibitor	Booth
AngioDynamics	204
Augmenix	205
Bard Biopsy	304
Bayer	201
BD	312
Boston Scientific	202
BTG	101
Celsion Corporation	504
Clear Guide Medical	404
CLS Americas Inc.	305
Cook Medical	105
ECO Medical	401
EDDA Technology Inc.	508
Endocare	209
Guerbet	311
HS Medical Inc.	210
IMACTIS	308
INSIGHTEC	206
Interventional News	306
Medtronic	301
Medwaves Inc.	216
Merit-Medical Systems Inc.	411
Micro-Tech	307
MIMSoftware Inc.	405
NeuWave Medical	117
Perseon	314
Philips	409
Sirtex	111
Society of Interventional Oncology	606
Society of Interventional Radiology	212
STARmed	509
Surefire Medical Inc.	407
Surgical Specialties Corporation	506
Teleflex Medical	207
Terumo Interventional Systems	300
Vison Medical USA Inc.	213

*Exhibitors as of 23 May

Society of Interventional Oncology Leadership

Board of Directors

Jeff H. Geschwind, MD, President

Stephen Solomon, MD, President-Elect

Riccardo Lencioni, MD, PhD, Immediate Past Chair

Riad Salem, MD, MBA, Treasurer

Alban Denys, MD, Member At-Large

Afshin Gangi, MD, PhD, Member At-Large

S. Nahum Goldberg, MD, Member At-Large

Kevin Kim, MD, Member At-Large

William Rilling, MD, Member At-Large

Michael Soulen, MD, Ex Officio, Strategic Development Advisor

Cameron Curtis, Ex Officio, Executive Director

WCIO 2017 Conference Committee

Matthew Callstrom, MD, PhD, Program Chair

David C. Madoff, MD, Scientific Chair

Muneeb Ahmed, MD, Workshop Chair

Debra Gervais, MD, Member-At-Large

Sarah B. White, MD, MS, Member-At-Large

Constantinos T. Sofocleous, MD, PhD, Past Chair

Abstract Reviewers

Nadine Abi-Jaoudeh, MD Julius Chapiro, MD, PhD

Muneeb Ahmed, MD Thierry de Baere, MD

Ronald Arellano, MD Alban Denys, MD

Thomas Atwell, MD Frederic Deschamps, MD

Karen Brown, MD Damian Dupuy, MD

Matthew Callstrom, MD, PhD Ron Gaba, MD

Suvranu Ganguli, MD
Debra Gervais, MD
Alice Gillams, MD
S. Nahum Goldberg, MD
Marcelo Guimaraes, MD
Alexis Kelekis, MD
Andrew Larson, MD
Robert Lewandowski, MD

David C. Madoff, MD
Ravi Murthy, MD
Philippe Pereira, MD
Bradley Pua, MD
Paul Shyn, MD
Robert Suh, MD
Sarah B. White, MD, MS
David Woodrum, MD, PhD

Join the Society of Interventional Oncology

The Board of Directors of WCIO recently established the Society of Interventional Oncology (SIO) to further promote the mission originally put forth by WCIO.

Become a member of the only membership-based organization dedicated wholly to the emerging field of interventional oncology.

SIO Membership Rates:

Active	\$400
Affiliate	\$250
Fellow or Resident	\$100
Student	\$50

Join the ranks of the most well-respected minds in the field and enjoy discounted WCIO registration, opportunities to apply for research grants, free access to IO University, and other benefits.

Learn more or join at io-central.org

SIO Founding Members

The Society of Interventional Oncology (SIO) thanks the following individuals for their generous support and commitment to advancing the field of interventional oncology.

Basit Achakzai, MD Muneeb Ahmed, MD, FSIR Marc Alonzo, MD Yasuaki Arai, MD Ronald Arellano, MD David Breen, MRCP, FRCR Karen Brown, MD, FSIR Matthew R.Callstrom, MD, PhD Juan Camilo Camacho, MD James Carlisle, MD Steven Joshua Citron, MD Douglas M. Coldwell, MD, PhD, MS, FSIR, FACR, FAHA Sohail Contractor, MD Alban Denvs. MD Michael Devane, MD Felipe Diniz Nogueira, MD Damian Edward Dupuy, MD Ghassan El-Haddad, MD Joseph Erinjeri, MD, PhD Eduardo Eyheremendy, MD Wenlin Fan, MD, MS, MBA Michael C. Farner, MD Charles Fulp, MD Gaby Gabriel, MD Suvranu "Shoey" Ganguli, MD

Jeff H. Geschwind, MD

Juan Martin Gimenez, MD S. Nahum Goldberg, MD Adrian Jose Gonzalez Aguirre, MD Sebouh Gueyikian, MD Andrew Gunn, MD Wolfgang Hohenforst-Schmidt, MD Eric J. Hohenwalter, MD. FSIR Stephen Hunt, MD, PhD Rowland Illing, MD John Robert Kachura, MD Sanjeeva P. Kalva, MD, FSIR Brandon Kang, MD Pavan Kavali, MD Alexis Kelekis, MD, PhD. EBIR. FSIR Vinit Khanna, MD Charles Y. Kim, MD, FSIR Hyun S. "Kevin" Kim, MD, **FSIR** Seung Kwon Kim, MD Paul Laeseke, MD, PhD Gabriel Lau, MBBS William Lea, MD Riccardo Lencioni. MD. FSIR. FBIR David C. Madoff, MD

Aneesa Majid, MD

Richard Marshall, MD Charles Martin, III, MD Archie McGowan, MD J.D.Meler, MD Michael Middlebrook, MD Jeffrey Mondschein, MD Adam Nevitt. MD Charles Nutting, DO William Park, PhD Bradley Pua, MD Jose Rebeil, MD Hyunchul Rhim, MD Brian Rhodes, MD William S. Rilling, MD Steven Charles Rose, MD Lisa Rachel Rubenstein. MD Bilal Saleh, MD Riad Salem, MD, MBA Ramon Sunico Santos Ocampo, MD Ammar Sarwar, MD Samir Prashant Shah, MD Ashwani Sharma, MD Simon So, MBBS, FRANZCR

Constantinos T. Sofocleous, MD, PhD, FSIR, FCIRSE Luigi A. Sulbiati, MD Stephen Solomon, MD Michael C. Soulen, MD Robert Suh, MD Patrick Sutphin, MD, PhD Hector Tapia, MD Kiang Hiong Tay, MBBS Ashraf Thabet, MD Matthew Tiede, MD Sean Merrill Tutton, MD, FSIR Manish Kumar Varma, MD Rajiv Vasan, MD Derek Vien, MD Raiendran Vilvendhan, MD David Waldman, MD Derek L. West, MD, MS Sarah B. White, MD, MS Jason Williams, MD David A. Woodrum, MD Jingbing Xue, MD, PhD Simon Chun Ho Yu, MD, **MBBS**

Founding Members as of 10 May.

Acknowledgements

WCIO GRATEFULLY ACKNOWLEDGES ITS **LEAD SPONSORS:**





EDUCATIONAL GRANT PROVIDERS:







IN-TRAINING SCHOLARSHIP SUPPORTERS:

















HANDS-ON WORKSHOP PARTICIPANTS:





































CORPORATE PARTNERS:



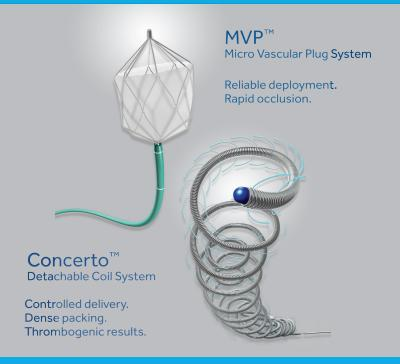




Sponsors as of 10 May.



YOUR PARTNER FOR EMBOLIZATION SOLUTIONS



Indications for Use

The Reverse Medical Corporation MVP $^{\text{TM}}$ micro vascular plug system is indicated to obstruct or reduce the rate of blood flow in the peripheral vasculature.

The Concerto $^{\text{TM}}$ detachable coil system is indicated for arterial and venous embolizations in the peripheral vasculature.

Indications, contraindications, warnings, and Instructions for Use can be found in the product labeling supplied with each device.

CAUTION: Federal (USA) law restricts this device to sale by or on the order of a physician.





We have to level with you: Only one Y-90 microspheres therapy has **LEVEL**

evidence.

NCCN Guidelines® Recommend SIR-Spheres[®] Y-90 resin microspheres for the Treatment of Metastatic Colorectal Cancer[†]

For proven evidence in mCRC, ask for this ${f 1}$ by name.

SIR-Spheres® Y-90 resin microspheres is the only Selective Internal Radiation Therapy (SIRT) supported by Level 1 evidence. 1,2 SIRFLOX showed that adding SIR-Spheres Y-90 resin microspheres to the standard FOLFOX-based chemotherapy regimen significantly improved PFS in the liver by 7.9 months*, compared to those receiving chemotherapy alone.1

With evidence this strong, there is only 1 choice.



*SIRT with Y-90 resin microspheres is an option in patients with chemotherapy refractory hepatic metastases *SIRFLOX demonstrated an improvement in median progression-free survival (PFS) in the liver (20.5 vs. 12.6 months; hazard ratio 0.69; p=0.002) in 530 mCRC patients 1. van Hazel GA et al. *J Clin Oncol* 2016; **34**: 1723–1731. 2. Hendlisz A et al. *J Clin Oncol* 2010; **28**: 5643.

Caution: Federal (JSA) law restricts this device to sale by or on the order of a physician. SIR-Spheres Y-90 resin microspheres may only be distributed to a duly licensed or accredited facility capable of handling therapeutic medical isotopes. This product is radioactive and should thus be handled in accordance with all applicable standards and regulations, intellect Use Y, indications for Use. SIR-Spheres Y-90 resin microspheres is any proved under the product of th indications, contraindications, side effects, warnings, and precautions